Product information- SWAP series



Want an simple way to control overflow in overhead tank? Check out the SWAP04-OF (Overflow controller)! Learn more about it on pages 3-5

Auto OFF Timers









SWAP

Cyclic Timers















Contact: +91 9629900110

+91 9443410073



info@eviads.com E-mail Website: www.evigds.com



Auto-OFF Timers Product codes

1. SWAP01

2. SWAP01E

3. SWAP02

4. SWAP02E

Cyclic Timers

Product codes

1. SWAP03C

2. SWAP03AC

3. SWAP03ACF

4. SWAP03ACF-SA

Automatic level & flow controllers

Product codes

- SWAP04-OL
- SWAP04-OLF
- SWAP04-C-OL
- SWAP04-C-OLF
- SWAP04-SOL
- SWAP04-C-SOL
- SWAP04-C-SOFL
- SWAP04-SMFL
- 9. SWAP04-OF

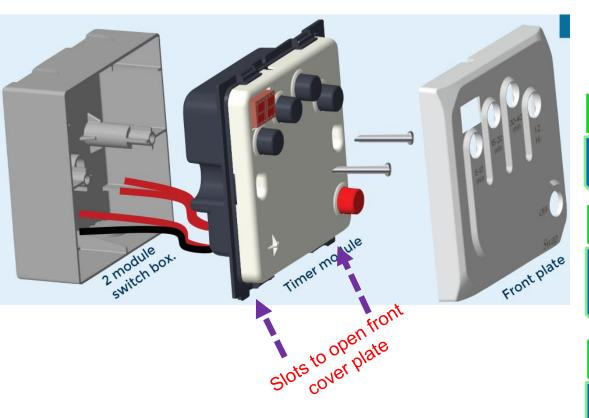
SV/AP
Save water and power...



Product with 2 Module/1 Gang-Surface mount box installation







Step 1

Fix the 2 module box on wall & finish the wiring with SWAP terminals(Refer upcoming slides)

Step 2

Remove the front cover from the product using the slots provided and fix the product onto the 2 module box, using screws.

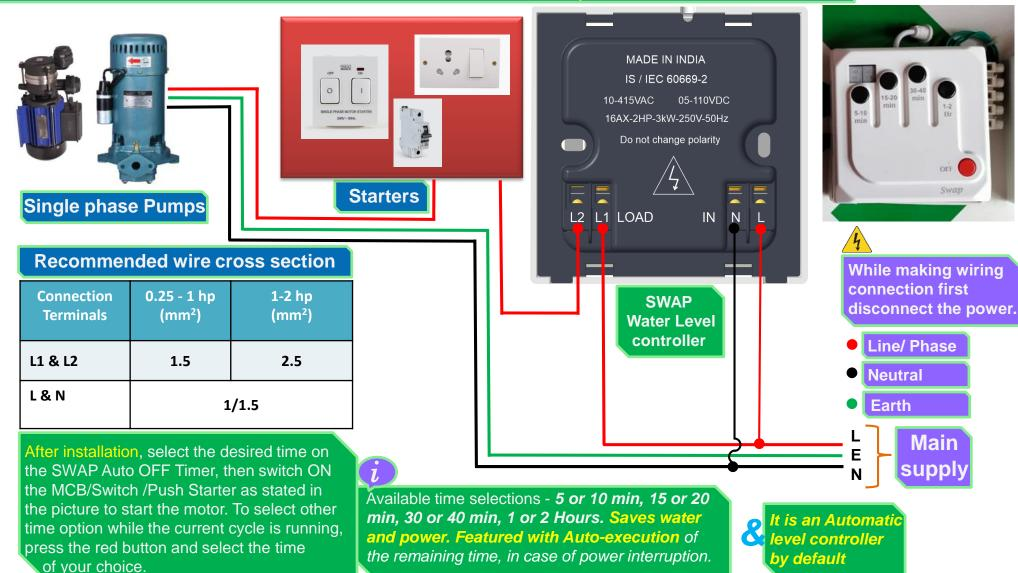
Step 3

Fit the removed front cover plate, back onto the product.

E-mail address: info@evigds.com Contact Mobile: +91 9629900110,+91-9443410073

Product & Connection details of SWAP04-OF(Over flow controller) for Mono-block & Jet Pumps



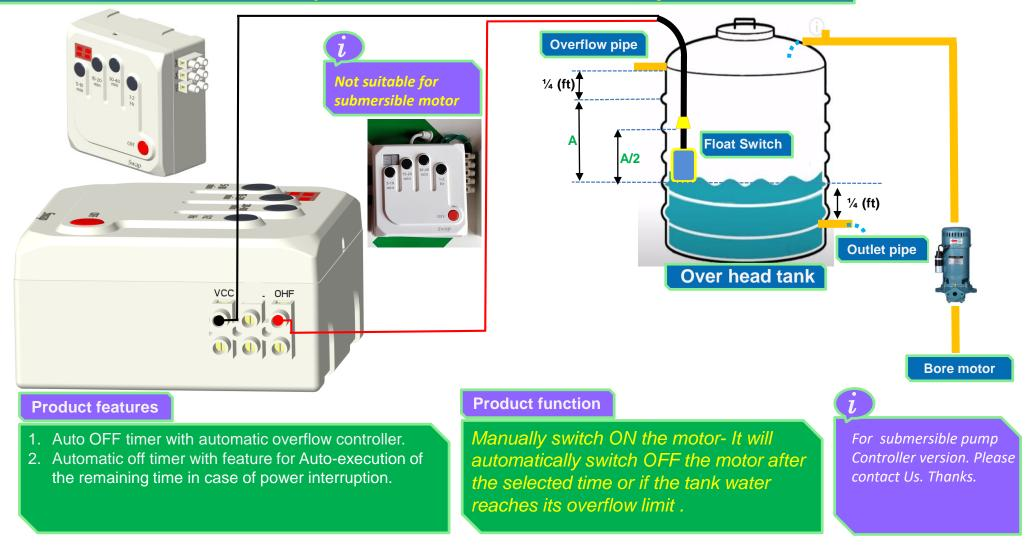


E-mail address: info@eviqds.com

Contact Mobile: +91 9629900110,+91-9443410073

Product & Sensor integration details of SWAP04-OF(Over flow controller) for Mono-block & Jet Pumps





E-mail address: info@eviqds.com Contact Mobile: +91 9629900110,+91-9443410073